

Guiding Philosophy

To create a maintenance programme that ensures certified contractors are sufficiently equipped and trained to successfully service our devices.

To help our contractors work towards a goal of achieving the most cost-effective methodologies towards maintenance of our devices and ensuring the best possible environmental outcomes.

To ensure a high standard of maintenance being caried out.

### **Outcomes**

- ▶ Provide a robust structure for our maintenance providers.
- Create a structure and format around training and providing updates on technology.
- ► Ensure we have national coverage.
- ▶ Build an equal platform for contractors, with pricing, training, and technical assistance.
- ► Help to make maintenance economically feasible for both our contractors and their customers.
- ► Provide assurances around quality of work.
- ▶ Ensure contactors maintain using best environment and disposal practices.



### **Contractor Obligations**

- ► Contractors and Maintenance Staff must be Certified
- ► Companies sign and agree with the Stormwater360 Contractor Certification Agreement outlining their obligations as a contractor with two yearly renewals.
- ► Staff must attend training (can be online) and then sit refreshers as required. They are then issued a certificate.
- ► Contractors must have certified staff on-site during the maintenance of any Stormwater360 device



### **Contractor Obligations**

- **▶** Comply with Specifications and Resource Consents
- ▶ Inspect and maintain Stormwater360 systems in accordance with the manufacturers specifications and guidelines (set out in the O&M guidelines and through training)
- ► Ensure the process for waste removal and disposal is done in accordance with Stormwater360 O&M guidelines and all local authorities' requirements.
- ▶ Use only Stormwater360 replacement cartridges and return exchange units to Stormwater360 as per the cartridge exchange guidelines.
- ► Communicate any faults or damage to Stormwater360 for advice on corrective action.

### **Contractor Obligations**

#### Reporting

- ► Provide quality reports to owners. Before/After Photos are required on all maintenances.
- ► Reports must be available to Stormwater360 on request.

  Photos are required for any high contamination generating activities in the catchment.

#### **Right to Audit**

- ► Allow Stormwater360 personnel to audit maintenance events as reasonably requested.
- ► Must be able to provide evidence (receipts) to Stormwater360 showing responsible waste removal and disposal from any given job if requested.

#### STORMEILTER INSPECTION REPORT

	SITE DETAILS		
PROJECT NAME	JOB ID # UNIT ID #	INSPE	CTION DATE (DD/MM/YYYY)
PROJECT ADDRESS		GPS CO	-ORDINATES (LAT. , LONG.)
UNIT SIZE (eg SF69-03-MH-1215-PER)	MEDIA TYPE	ACCESS COVER	UNIT DEPTH
	UNIT OBSERVATION	ONS	
LAST MAINTAINED (DD/MM/YY)	MONTHS IN SERVICE	INLETMANHOLES	OUTLET MANHOLES
FOREBAY			
INLET PIPE(\$) \$T/INLET PIPE \$ILT	FOREBAY WATER DEPTH	FOREBAY SILT DEPTH	FOREBAY SILT TYPE
INLET SKI JUMP STATE	INLET SPREADER STATE	INLET DISSIPATOR STATE	OTHER INLET PARTS
TREATMENT BAY			
CARTRIDGES ON SPIGOT / OFF SPIGOT	CARTRIDGES SUBMERGED	CART MESH BLOCKED	MEDIA CLEAN / BLOCKED
TREATMENT BAY SEDIMENT TYPE	TREATMENT WATER DEPTH	TREATMENT BAY SILT DEPTH	OIL/GREASE
AIR RELIEF VALVES STATE	TOP CAP O-RING STATE	SOCK RUBBER BAND STATE	
OUTLET BAY			
OUTLET PIPE(S) §BLOCKED?	OUTLET SPREADER STATE	OUTLET BAY SILT DEPTH	OTHER PARTS STATE?
	UNIT SURROUN	DS	
OIL & GREASE SOURCE		COMMENTS	
SEDIMENT BUILD SOURCE		COMMENTS	
SOIL EROSION SOURCE		COMMENTS	
	RECOMMENDATION	ONS	
CLEAN REQUIRED: NEXT INSPECTION: REPAIRS REQUIRED: NOTES:			

### **Online Training Portal (Moodle)**

- ► Training provided online
- ► Each person provided an online login and can work through in there own time.
- Certificate provided after successful completion of a test
- ► Expected to be online 1<sup>st</sup> July
- ► Current training online and in person Via teams.



## **Online Training Portal (Moodle)**

#### Filtration devices

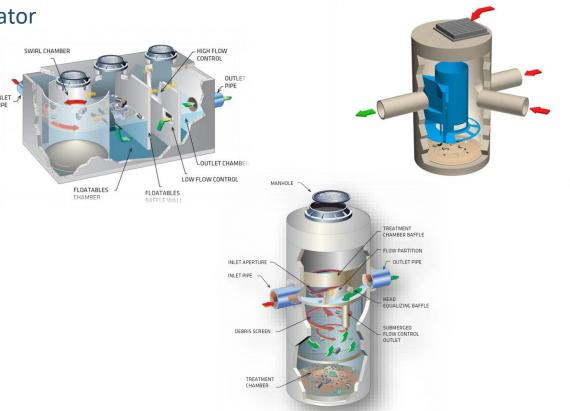
- ► Filterra
- ▶ StormFilter
- ► Jellyfish



### **Gross Pollutant Traps**

- Vortechs
- ► Cascade Separator
- ► VortCapture

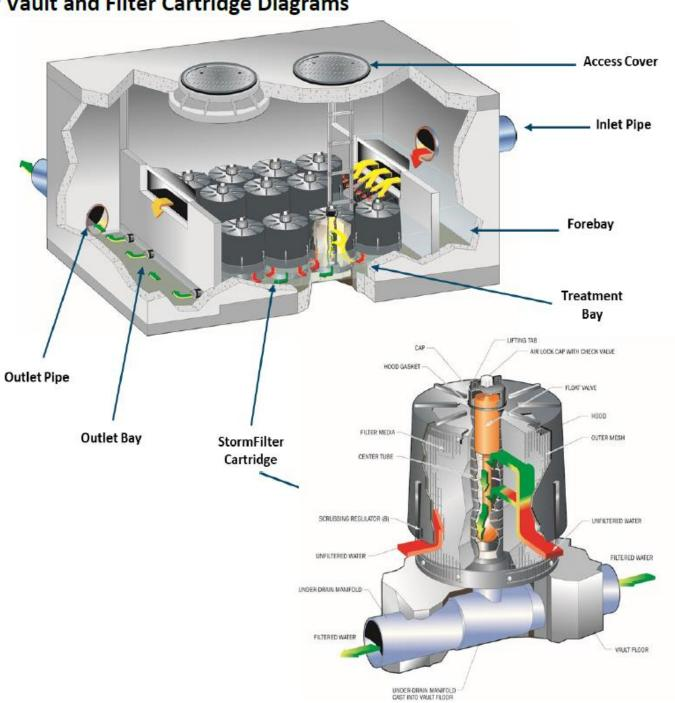








StormFilter Vault and Filter Cartridge Diagrams

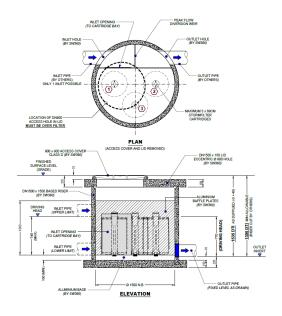


# StormFilter





# StormFilter



- Scalable from one to multiple cartridges
- Media customizable to target contaminants
- Perlite: sediment, ZPG: metals
- Three cartridge sizes with different hydraulic effects
- Auckland Council and Christchurch City Council approvals

#### STORMFILTER INSPECTION REPORT

	SITE DETAILS		
PROJECT NAME	JOB ID # UNIT ID #	INSPE	CTION DATE (DD/MM/YYYY)
PROJECT ADDRESS		GPS CO	-ORDINATES (LAT. , LONG.)
UNIT SIZE (eg SF69-03-MH-1215-PER)	MEDIA TYPE	ACCESS COVER	UNIT DEPTH
	UNIT OBSERVATION	ONS	
LAST MAINTAINED (DD/MM/YY)	MONTHS IN SERVICE	INLETMANHOLES	OUTLET MANHOLES
FOREBAY			
INLET PIPE(S) ST/INLET PIPE SILT	FOREBAY WATER DEPTH	FOREBAY SILT DEPTH	FOREBAY SILT TYPE
INLET SKI JUMP STATE	INLET SPREADER STATE	INLET DISSIPATOR STATE	OTHER INLET PARTS
TREATMENT BAY			
CARTRIDGES ON SPIGOT / OFF SPIGOT	CARTRIDGES SUBMERGED	CART MESH BLOCKED	MEDIA CLEAN / BLOCKED
TREATMENT BAY SEDIMENT TYPE	TREATMENT WATER DEPTH	TREATMENT BAY SILT DEPTH	OIL/GREASE
AIR RELIEF VALVES STATE	TOP CAP O-RING STATE	SOCK RUBBER BAND STATE	
OUTLET BAY			
OUTLET PIPE(S) \$BLOCKED?	OUTLET SPREADER STATE	OUTLET BAY SILT DEPTH	OTHER PARTS STATE?
	UNIT SURROUNI	os	
OIL & GREASE SOURCE		COMMENTS	
SEDIMENT BUILD SOURCE		COMMENTS	
SOIL EROSION SOURCE		COMMENTS	
CLEAN REQUIRED: NEXT INSPECTION: REPAIRS REQUIRED: NOTES:	RECOMMENDATIO	DNS	

# StormFilter Inspection

### Inspect to Maintain philosophy

- For a standard design we recommend a minimum of one annual inspection for the first two to three years to determine the appropriate maintenance frequency
- Inspect after a large storm event or chemical/oil spill

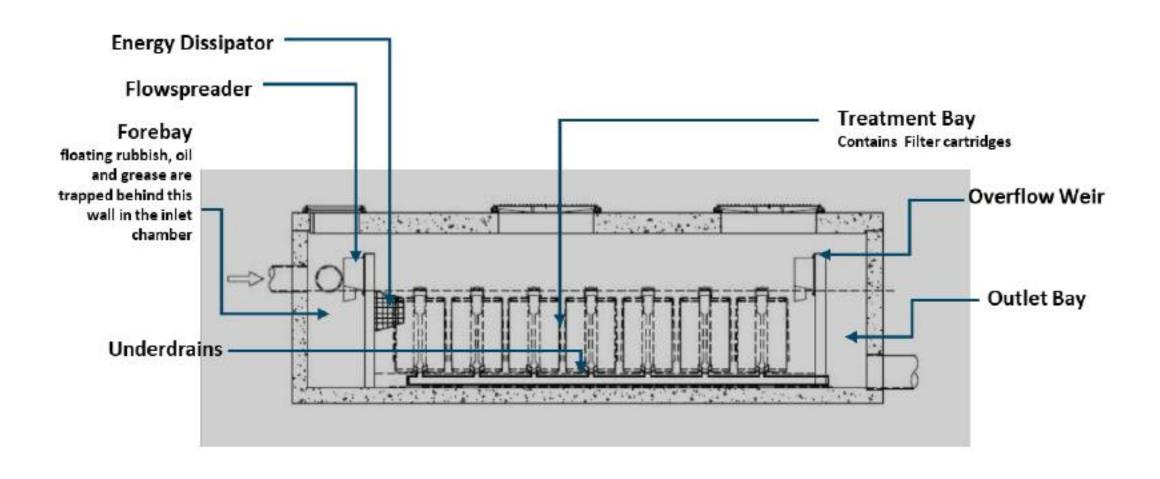
# StormFilter Inspection

### As per maintenance:

- Confined space/working at heights/site safe accreditations
- ► Notify WorkSafe at least 24 hours prior to commencing work
- JSA/Pre-start
- Asset Owner Permit/Site Induction
- Equipment
  - Traffic management gear (cones, barriers, signage)
  - Gas detector
  - Tripod & harness



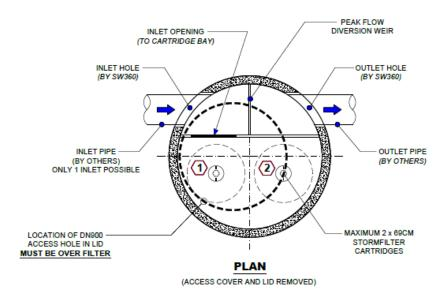
# StormFilter Inspection



#### HATCHED AREA INDICATES -INDICATES LIMIT OF INLET RANGE INLET RANGE (120° FROM INLET AS DRAWN) DEVICE CAN ACCEPT MORE THAN 1 INLET INLET PIPE (BY OTHERS) OUTLET PIPE POSITION MAY VARY (BY OTHERS) FIXED POSITION OUTLET HOLE INLET HOLE CONCENTRIC TO PIPE (BY OTHERS) (BY SW360) LOCATION OF DN900 -MAXIMUM 3 x 69CM STORMFILTER CARTRIDGES ACCESS HOLE IN LID (NOTE : ORIENTATION OVER FILTER) INDICATES LIMIT OF INLET RANGE (120° FROM INLET AS DRAWN) PLAN



# StormFilter Inspection





# TREATMENT BAY CARTRIDGES ON SPIGOT / OFF SPIGOT TREATMENT BAY SEDIMENT TYPE TREATMENT WATER DEPTH TREATMENT BAY SILT DEPTH TREATMENT BAY SILT DEPTH TOP CAP O-RING STATE SOCK RUBBER BAND STATE

# Treatment Bay









- Accumulated sediment depth
- Media condition
- ► Oil & grease
- ► Floatables
- Standing water




Media State 1-5









# Thick Scum Line Above Cap Elevation Water Level above cartridge botom Clogged Media (No space between granules)

# Treatment Bay



# Treatment Bay




# Forebay





Energy dissipator









Flow Spreader



# Outlet Bay

OUTLET BAY			
OUTLET PIPE(\$) §BLOCKED?	OUTLET SPREADER STATE	OUTLET BAY SILT DEPTH	OTHER PARTS STATE?





	UNIT SURROUNDS
OIL & GREASE SOURCE	COMMENTS
SEDIMENT BUILD SOURCE	COMMENTS
SOIL EROSION SOURCE	COMMENTS



# **Unit Surrounds**

- Good practice to check the upstream manhole and outfall
- If an issue exists, or something doesn't feel right, document it.
- Photos, photos!



- Typically designed to a maintenance interval of 18 months
- Confined space/working at heights/site safe accreditations
- Notify WorkSafe at least 24 hours prior to commencing work
- JSA/Pre-start
- Asset Owner Permit/Site Induction
- Equipment
  - Vacuum truck
  - Traffic management gear (cones, barriers, signage)
    Gas detector

  - Tripod & harness

#### Maintenance

- 1. Removing cartridges
- 2. Cleaning vault (vacuum and waterblast)
- 3. Replacing Cartridges

# StormFilter components















# **Maintenance Steps**


#### 1. Removing Used Cartridges

- Remove cartridge cap
- Remove cartridge hood and float
- Vacuum used media
- Unscrew cartridge from spigot
- Tip remaining used media on to vault floor
- ► Block the exposed spigot
- Reassemble empty cartridge
- Attach empty cartridge to lifting apparatus to be hoisted up by an above ground operator
- Repeat above until all cartridges have been removed









# Maintenance Steps

### 2. Clean Manhole/Vault

- Vacuum excess spent media and sediment/trash from vault floor
- Vacuum forebay/outlet bay as required
- Waterblast vault clean (continuing to vacuum while doing so)




# Maintenance Steps

### 3. Replace Cartridges

- Lower cartridges using a tripod and pulley system
- ► Install replacement cartridges
- Exit the vault and secure the access covers

Waste disposal should be done in accordance with local guidelines



Consider all components!



# Stormfilter Cartridge Exchange

## **Cartridge Cleaning**









## Cartridge Refurbishment









# Questionnaire?

	and use and sediment loading of the site does not have an influence on the maintenance frequency of a nt device (StormFilter).
A.	True
В.	False
2. What	needs to be considered during an inspection?
A.	Inlet bay

3. The media state is rated from 1-5, 1 being newly installed and 5 being very dirty. Maintenance is

recommended if the media condition is rated from grade 4 and above.

Outlet bay

**Treatment Bay** 

All the above

True

False

В.

B.

# Questionnaire?

### 4. Which of the following indicates maintenance is required?

- A. Accumulated sediment greater than 100 mm on the vault floor.
- B. Clogged media
- C. sediment on top of cartridge greater than 5mm
- D. All the above.

#### 5. Which of the statements is incorrect?

- A. StormFilter has three different cartridge sizes.
- B. The media is customizable.
- C. Every site will have the same maintenance frequency requirement.
- D. StormFilter is scalable.






### High flow engineered media (infiltration rate of 2,540mm/hr and greater)

- ► Small footprint: 1/6th to 1/10th size of conventional biofiltration devices
- ▶ Removes trash, sediment, nutrients, metals, and more
- Auckland, Christchurch, Waikato & Wellington approvals
- Many international approvals such as the Washington State Department
  of Ecology's approval for Basic, Oil, Phosphorus, and Enhanced Treatment
  (dissolved heavy metals)

# Overview

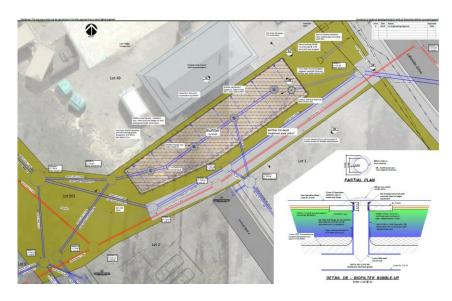


# Filterra

# Filterra - Bioscape



- Custom Filterra
- ► Large catchment areas >10,000m2
- Accepting piped network
- Collaborative approach between Stormwater360,
   Engineer & Contractors





#### Filterra – The Mulch Factor

- Pretreatment
- Media Sustainability: media will last decades with proper maintenance
- Disposable/consumable: Mulch layer is designed to be replaced as key component of Filterra maintenance, usually every 6 months (12 months where annual rainfall is less than 800mm)
- Stormwater360 approved mulch only to be used

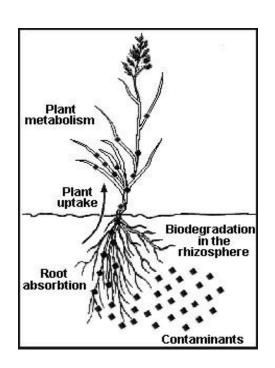


# Filterra – The mulch effect



## What does the plant do?

- ► Enhance pollutant removal through nature's complex physical, chemical and biological process.
- Supports flow rates and improves the media's lifecycle
- ▶ Dead plants must be replaced, refer to Stormwater360's plant guide

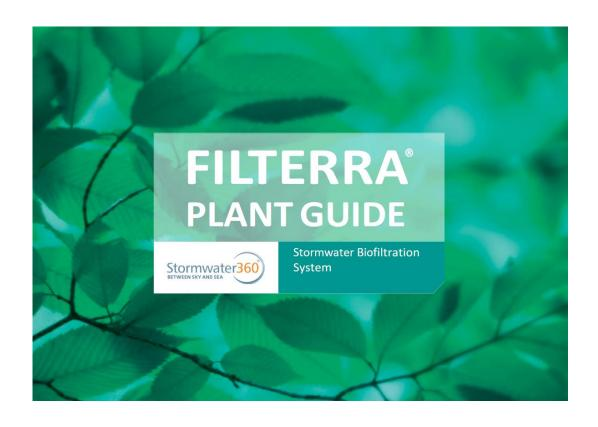




#### Plant Guide

Only specific plants should be used within the Filterra. Key characteristics:

- hardy, native, non-spreading trees/plants.
- Tolerance to free-draining soils and occasional dry periods.



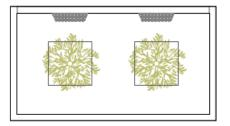


 Recommended plant quantities are provided in the plant guide to enable ease of maintenance

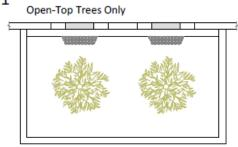


#### Plant Guide

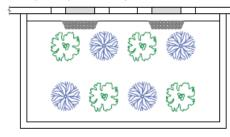
Closed-Top



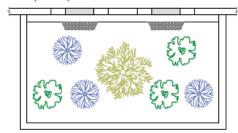
FT4021



Open-Top Plants Only



Open-Top Tree & Plants



FT1212

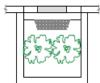
Closed-Top



Open-Top Tree Only



Open-Top Plants Only




- First year maintenance included
- Remove trash/mulch twice per year (except in Christchurch which is once a year)
- Easy access no confined space
- No specialized equipment needed
- Minimal cost First-year



#### Filterra maintenance



# Filterra maintenance




# Filterra maintenance summary

- Visual inspection
- Removing energy dissipating rocks to be reused
- ► Removing trash, debris, mulch to be disposed
- Pruning vegetation
- Replacing mulch
- Replacing energy dissipation rock
- DO NOT FERTILIZE



# Filterra Rock Placement





# Troubleshooting a neglected Filterra



Filterra systems are like all other Stormwater BMP's and require regular maintenance to ensure they continue to operate efficiently

#### **Standing Water**

- Check to see if there is standing water located inside the inspection port
  - If water is present inside the inspection port, the media is saturated, and the unit is not draining properly. This is likely the result of downstream issues.

## Troubleshooting





# Troubleshooting

#### **Occluded Media**





## Troubleshooting

#### **Dead Tree?**

- Some plants may lose their leaves during dormant periods
- Check to see if it's still alive by scraping the bark and exposing the flesh. If the flesh is green then the plant is alive.



- Observe the surroundings
- Check upstream and downstream
- Document concerns with pictures



# Surroundings



#### Sediment control

- Standard Filterra units delivered sealed
- Install sediment control until the site is fully established
- Install across inlet/around the system



#### Questionnaire?

- 1. Which of the following statements is true?
  - A. Maintenance is required every six months except in Christchurch where hydrology allows to be done annually.
  - B. Stormwater360 approved mulch only should be used.
  - C. Plant guide specifies plant quantities to enable ease of maintenance.
  - D. All the above
- 2. What is required to be replaced in routine maintenance?
  - A. Plant
  - B. Media
  - C. Mulch
  - D. Energy dissipation rocks
- 3. For an inspection/maintenance of Filterra confined space entry is required
  - A. False
  - B. True

# Questionnaire?

4. Which of the following equipment is not required to conduct Filterra maintenance?
A. Shovel
B. Vacuum Truck
C. Rake
D. Bucket/container
5. What are some of the characteristics of plants the plant guide recommends?
A. Plants should be native & hardy.
B. Plants should be non-spreading.
C. Plants should be tolerant to free-draining soils and occasional dry periods.
D. All the above

# Thank You For Attending!! Any Questions?

